

Republic of Namibia Financial Intelligence Centre

P.O. BOX 2882, WINDHOEK

TEL: + 264 61 2835100, FAX +264 61 2835259

Web address: www.fic.na

E-mail address: helpdesk@fic.na

FIRST QUARTERLY REPORT

APRIL – JUNE 2023

ISSUED: OCTOBER 2023

TABLE OF CONTENTS

1.	ACRONYMS	. 3
2.	DEFINITIONS	. 4
3.	INTRODUCTION	. 5
3	3.1 BACKGROUND AND PURPOSE	. 5
3	3.2 APPLICATION	. 6
4.	FINANCIAL INTELLIGENCE CENTRE: STATISTICS	. 6
4	4.1 OPERATIONAL ANALYSIS	. 6
	Chart 1: STRs received according to Agency Business Type (Sectors)	. 6
	Chart 2: SARs received by Agency Business Type (sectors)	. 7
4	4.2 STRs AND SARs PRIORITIZATION FACTORS	. 7
	Table 1: STRs filed vs STRs analysed	. 8
	Table 2: SARs filed vs SARs analysed	. 8
4	4.3 LOCAL AND INTERNATIONAL COOPERATION	. 9
	Chart 3: Incoming Requests: Domestic and International	. 9
	Chart 4: Spontaneous disclosures (SDs)	10
	Chart 5: Potential Predicate Offences	11
4	1.4 COMPLIANCE ASSESSMENTS	
	Chart 6: Compliance assessments	12
	Table 3: Compliance assessment coverage of AIs and RIs as of 31 March 2021	
	Chart 7: Registrations	13
5.	PARTNER AGENCIES: STATISTICS	14
	Chart 8: Asset Recovery (Intervention Orders)	14
6.	CONCLUSION	15

1. ACRONYMS

ADLAs	-	Authorized Dealers in Foreign Exchange with Limited Authority		
AML/CFT/PF	-	Anti-Money Laundering/ Counter Terrorist Financing and		
		Proliferation Financing		
AI	-	Accountable Institution as provided in Schedule 1 of FIA		
FATF	-	Financial Action Task Force		
FIA	-	Financial Intelligence Act, 2012 (Act No. 13 of 2012) as amended		
FIC	-	The Financial Intelligence Centre		
LEAs	-	Law Enforcement Agencies		
RI	-	Reporting Institution as provided in Schedule 3 of the FIA		

2. DEFINITIONS

Money laundering (ML): Generally, refers to the act of disguising the true source of proceeds generated from unlawful activities and presenting such in the financial system as sourced from legitimate activities. However, in terms of the Prevention of Organized Crime Act, 2004, as amended (POCA), the definition of ML is broad enough to include engagement, acquisition and concealment of proceeds of crime whether directly or indirectly;

Proliferation financing (PF) "the act of providing funds or financial services which are used, in whole or in part, for the manufacture, acquisition, possession, development, export, transshipment, brokering, transport, transfer, stockpiling or use of nuclear, chemical or biological weapons and their means of delivery and related materials (including both technologies and dual-use goods used for non-legitimate purposes), in contravention of national laws or, where applicable, international obligations."¹

Terrorist financing (TF) includes "acts which are aimed at directly or indirectly providing or collecting funds with the intention that such funds should be used, or with the knowledge that such funds are to be used, in full or in part, to carry out any act of terrorism as defined in the Organization for African Unity (OAU) Convention on the Prevention and Combating of Terrorism of 1999, irrespective of whether or not the funds are actually used for such purpose or to carry out such acts."

¹ FATF Recommendation 7

3. INTRODUCTION

This is the first quarterly statistical report of the 2023/24 financial year issued by the Financial Intelligence Centre (FIC). It contains statistics on mandatory reports received from various stakeholders in terms of the Financial Intelligence Act, 2012 (Act No. 13 of 2012) as amended (FIA). The report is meant to communicate relevant statistics on the operation of Namibia's national Anti-Money Laundering, Combatting the Financing of Terrorism and Proliferation (AML/CFT/CPF) framework. Amongst others, the report speaks to the reporting behavior of relevant stakeholders, outcomes of reports forwarded to the FIC, as well as compliance monitoring and supervision activities. Importantly, the report also highlights areas where all stakeholders, including the FIC, could improve in advancing the national framework's overall effectiveness.

3.1 BACKGROUND AND PURPOSE

The FIC is Namibia's Financial Intelligence Unit (FIU) established in terms of the FIA and is empowered to, amongst others, collect, request, receive and analyse suspicious reports relating to ML/TF/PF and further share actionable intelligence obtained from such activities with identified stakeholders as per the FIA. These reports form part of a database that assists in combatting efforts within the domains of local and international Law Enforcement Agencies (LEAs).

As far as compliance monitoring and supervision is concerned, the FIC has a duty to gain reasonable assurance that Accountable and Reporting Institutions as identified in the FIA have controls in place that minimise ML/TF/PF risks. This includes institutional implementation of internal controls that can detect suspicious activities and enable timely reporting of same to the FIC. Compliance supervision of sectors normally commences with such sectors (or institutions) registering with the FIC as per the FIA. A total of 2,984² Accountable and Reporting Institutions were registered with the FIC *as of* 30 June 2023.

To gain assurance on the level of FIA compliance and thus effectiveness of ML/TF/PF risk mitigation within the regulated populace, the FIC conducts regular on-site and off-site assessment activities, amongst others. Such assessments are followed by interventions such as guidance in the form of assessment reports and where needed, capacity-building initiatives. If appropriate, enforcement interventions are also made to further enhance compliance. The FIC

² The figure includes both active and non-active accountable and reporting institutions.

communicates compliance expectations in various ways including the issuing of formal Guidance Notes, Directives, Notices and Circulars to enhance compliance behavior and increase awareness.

3.2 APPLICATION

This quarterly report is directed to all Accountable and Reporting Institutions and other FIC stakeholders. Much of the information presented herein is sourced from quantitative data in the FIC's domain. The report has been sanitized to minimize the disclosure of sensitive and restricted material.

4. FINANCIAL INTELLIGENCE CENTRE: STATISTICS

4.1 OPERATIONAL ANALYSIS

The regulated populace is responsible for filing reports such as Suspicious Transaction Reports (STRs), Suspicious Activity Reports (SARs), Cash Transaction Reports (CTRs) and Cross Border Movement of Cash Reports (CBMCRs) with the FIC. Charts 1 and 2 below show the volumes of various report types received from different sectors in the reporting period:

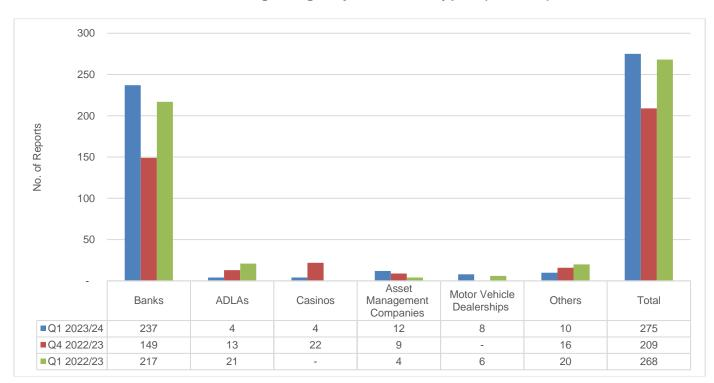




Chart 1 presents a summary of STRs filed by AIs and RIs during the period under review. The number of STRs increased to 275 STRs when compared to 209 STRs received during the previous quarter. The banking sector continued to file the highest volume of STRs in both periods, followed by Authorized Dealers with Limited Authority (ADLAs). Even though various potential predicate offences have been reported to the FIC, tax-related offence featured as the leading predicate offence from all sectors.

Apart from tax-related offence, the banking sector indicated that fraud, corruption, capital flight, bribes, kidnapping, scams, and illegal deposit taking amongst others as significant potential predicate offences in the country. It is also worth mentioning that amongst other reasons for suspicious, the most common provided by the banks are "various individuals who are using their personal accounts for business purposes to avoid tax" or "individuals making multiple cash deposits into their personal accounts however, the sources of funds are unknown".

Although ADLAs submit the second highest number of reports to the FIC, 99% of their reports were accorded "low priority" status due to various reasons such as lack of ML/TF and/or PF indicators in the reports, insignificant amounts involved and poorly articulated reasons for suspicion in reports filed.

The 2023 National Risk Assessment (NRA), an update to the 2020 NRA indicates that Close Corporations (CCs) are most vulnerable to ML and TF abuse. The use of CCs to advance financial crimes is common in Namibia. In the period under review, the same trend continues, concerning the overwhelming findings that suggest CCs as the most preferred vehicles employed in the advancement of ML and TF. According to the information provided by the Business and Intellectual Property Authority (BIPA), 85% of the involved (reported to the FIC) CCs are locally owned. Importantly, 76% directors/beneficiaries of involved entities are Namibian nationals. Chinese nationals are the second highest beneficiaries at 7% followed by Indian nationals at 5% and then Zimbabweans at 3%.

The FIC has noted with concern some challenges when it comes to the analysis of the reports filed by sectors. In some reports filed, there was no information provided for the involved subjects such as names, nationalities, professions and others. Neither potential ML/TF predicate offenses

were indicated on some occasions. Such information could assist analysts in coming up with identifiable trends and typologies that would be helpful to the sectors.

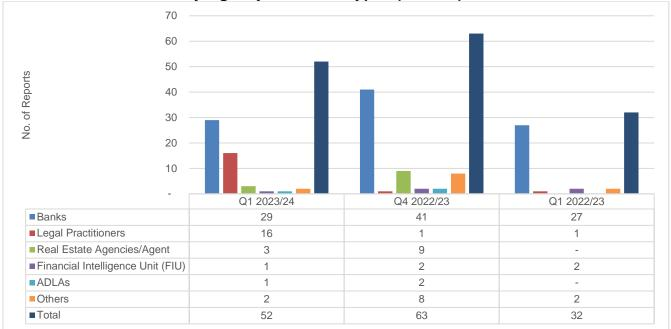


Chart 2: SARs received by Agency Business Types (sectors)

Chart 2 above presents a comparison of the volume of SARs received during the first quarter of the 2023/24 financial year with the previous quarter and the first quarter of the 2022/23 financial year. In the current quarter, the FIC received 52 SARs from Accountable and Reporting entities. Overall, in the reporting period, the banking sector filed most of the SARs.

According to the Typology report done by the FIC on the vulnerability/rate of abuse of different types of legal persons and arrangements in the advancement of money laundering, the highest volume of SARs (reported to the FIC) involves Individual Persons at 65%, followed by Proprietary Limited Companies at 23% and then Trusts at 8%.

While the nature of AML/CFT/CPF is that there is no yardstick for indicating the volume of suspicious reports that should be detected and reported, the FIC is generally concerned about the low reporting behavior of some sectors. It could thus be helpful for AML Compliance Officers to indicate any challenges experienced as far as identifying and filing various reports is concerned. If need be, interventions from the FIC's side can be considered to enhance reporting behavior. The challenges highlighted in chart 1 above also applied to SARs filed.

4.2 STRs AND SARs PRIORITIZATION CONSIDERATIONS

When reports (STRs/SARs) are received, they are reviewed to determine the level of prioritization that needs to be accorded to each one of them. The FIC applies a risk-based approach in determining the level of prioritization per report received. It is also important to indicate that the challenge of missing information highlighted above contributes significantly to the prioritization of reports. In summary, factors that collectively inform prioritization levels include, but are not limited to:

- a. known ML, TF and/or PF indicators;
- b. sanctions and watch lists [e.g. lists of high-risk persons];
- c. prior reports on the same subject/entity;
- d. geographic risk areas involved;
- e. duplicate/erroneous filing (which could result in the STR/SAR being set-aside);
- f. risk of funds being placed out of reach of law enforcement.
- g. human resource constraints within FIC's Financial Investigations and Analyses Division; and
- h. consideration of the monetary, asset and other values or impacts associated with such report.

	Q1 2023/24	Q4 2022/23	Q1 2022/23
Case Files Opened	38	48	68
Low Priority	151	157	199
Set-Aside	0	0	1
Under Cleansing	86	4	0
Grand Total	275	209	268
(%) of SARs escalated to LEAs = $\left(\frac{\text{Case File Opened}}{\text{Grand Total}}\right) \times 100$	14%	23%	25%

Table 1: STRs filed vs STRs analysed

In this quarter, the FIC analyzed only 14% of STRs filed, a decrease from the 23% recorded during the previous quarter. Human resource constraints within FIC's Financial Investigations and Analyses Division contributed significantly to the decline of reports analysis. The reports escalated for further analysis and led to actionable intelligence being forwarded to relevant Law Enforcement Agencies for further processing, including investigation.

The issue of human resource constraints stated above also plays a significant role in the Page 11 of 15 cleansing of reports filed and leads to the low prioritisation of enormous reports. At the time of reporting, 86 STRs were still under cleansing. It is further worth noting that 151 STRs were accorded a "low priority" status due to various reasons. Below are some notable reasons for low prioritization:

- a. lack of ML/TF and/or PF indicators in the reports: It is helpful that upon reporting, such information is availed. More could be done to identify indicators of suspicions;
- b. poorly articulated "Reasons for Suspicion" in STRs (closely related to the above matter): usually, when adequate CDD has been undertaken, it is often easier to explain grounds for suspicion. Regardless, attempts should be made to adequately explain why Als/RIs find transactions or activities suspicious as such helps with FIC analysis of such reports;
- c. filing of incomplete STRs: more could be done to ensure completeness of information shared in STRs. It helps with the usefulness of such STRs and could reduce the volume of reports set aside or classified as low priority;
- d. STRs reported instead of SARs or AIFs being reported. General enhancement in understanding could emanate from capacity building or training of personnel entrusted with analysis and reporting. A strategic analysis report may be issued to indicate the qualitative and quantitative data around our findings in this regard; and
- e. inadequate resources within the FIC.

It is worth noting that a Strategic/Typology report will be issued upon completion to indicate the qualitative and quantitative data around the above findings.

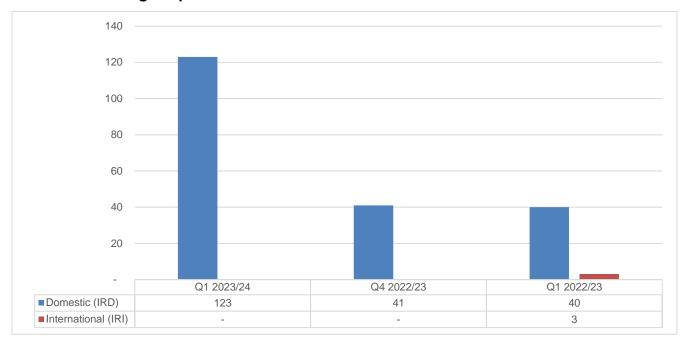
	Q1 2023/24	Q4 2022/23	Q1 2022/23
Case Files Opened	1	13	10
Low Priority	27	32	22
Under Cleansing	24	18	
Grand Total	52	63	32
(%) of SARs escalated to LEAs = $\left(\frac{\text{Case File Opened}}{\text{Grand Total}}\right) \times 100$	2%	21%	31%

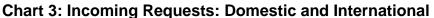
In the period under review, only 2% of the SARs filed were escalated for further analysis. Further, 27 SARs were accorded a "low priority" status. The challenges highlighted in Table 1 above equally

applied to Table 2.

4.3 LOCAL AND INTERNATIONAL COOPERATION

Namibia's financial system is a component of the international financial system. Efforts to protect the local financial system from potential ML/TF/PF abuse are thus in concert with similar efforts at an international level. Domestic and international authorities coordinate their efforts and activities to advance such combatting efforts to protect the integrity and stability of the international financial system. This section presents a record of such international cooperation and coordination with international agencies and authorities for the period under review.





The chart above presents a summary of the number of Incoming Requests for both Domestic (IRD) and International (IRI), as received by the FIC during the specified reporting quarters. The number of requests received totaled 123 IRDs in the period under review.⁴ Incoming requests reflect stakeholders searching for information/assistance from the FIC. Such can be from local or international stakeholders.

44% of these reports were received from NamPol- AML Criminal Investigation Sub-Division, followed by Namibia Revenue Agency (NamRA)- Centralized Strategic Enforcement with 12% then NamPol- Head of Serious Crime Sub-Division- Hardap Region with 11%. Further, 60 Page 13 of 15

potential tax evasion related predicate offences were reported followed by 21 fraud-related predicate offenses amongst others. Importantly, not all the reports have been analyzed at this stage, however, in most cases, all IRDs and IRIs have to be escalated for further analysis.

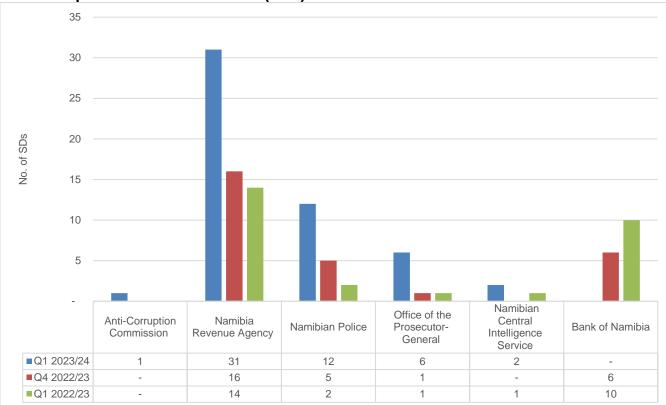
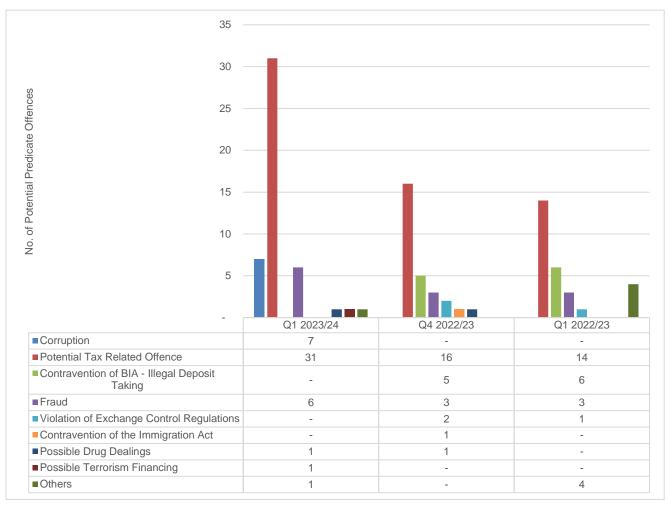


Chart 4: Spontaneous disclosures (SDs)

Spontaneous Disclosures are disclosures of intelligence or information made by the FIC to other combatting agencies or authorities. In the reporting period, the FIC disseminated 52 disclosures to LEAs. Further, the chart indicates that Namibia Revenue Agency (NamRA) received the highest number of disclosures in the period under review, followed by the Namibian Police. As indicated, most of the reports (IRDs) have been filed from NamPol and NamRA, equally such institutions have received most SDs from FIC for further analysis and action where necessary.

Significantly, STRs and SARs filed by the reporting institutions under legal persons and arrangements have assisted the FIC and law enforcement agencies (LAEs) in detecting and prosecuting criminals engaged in ML/TF activity.

Chart 5: Potential Predicate Offences



Overall, 47 potential predicate offences were recorded in the period under review (after FIC analysis). Potential tax-related offences featured as the leading predicate offence followed by Corruption. Potential tax-related offences need NAMRA's confirmation to determine certainty as statistics herein are limited to FIC analysis and dissemination.

4.4 COMPLIANCE ASSESSMENTS

Continuous efforts are made to increase FIA supervisory coverage as well as enhance the quality of overall risk management in the regulated populace. The object of such is to enhance ML/TF/PF risk management controls at the institutional level. Only the Namibia Financial Institutions Supervisory Authority (NAMFISA) and the FIC are designated as supervisory bodies in terms of the FIA. All other sectors not supervised by NAMFISA for FIA compliance purposes are directly supervised by the FIC. The FIC conducts on-site and off-site FIA compliance assessments (inspections). These are undertaken to gain assurance on the level of control effectiveness

implemented in different sectors to mitigate ML/TF/PF risks. The FIC's Compliance Monitoring and Supervision Division employs a risk-based approach in its supervisory activities. Such an approach informs the nature, frequency and extent of relevant supervisory activities employed in supervision.

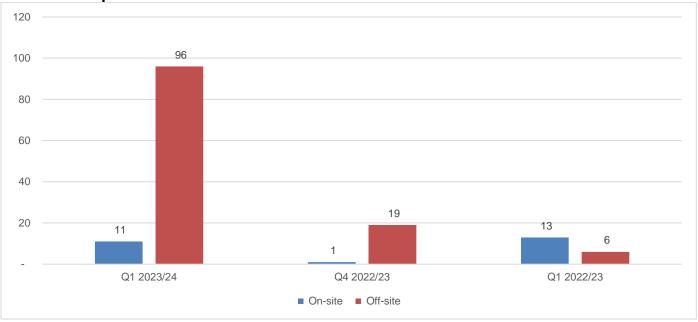


Chart 6: Compliance assessments

In the first quarter of 2023/24, the FIC conducted 11 and 96 on-site and off-site assessment activities, respectively. It is important that the Compliance Monitoring and Supervision Division takes effective measures to enhance report quality or value-adding STRs/SARs which can lead to effective investigations, prosecutions, asset forfeitures and asset/tax recoveries.

Table 3: Compliance assessment coverage of Als and RIs since inception to 30 June2023

Sectors	Registered Institutions	FIC Risk rating	No of FIC institutions assessed	Percentage coverage
Accountants and Auditors	109	L	8	7%
Authorised Dealers with Limited Authorities	4	М	4	100%
Auctioneers	21	L	17	81%
Banks	10	Н	10	100%
Casinos	4	М	4	100%
Customs Clearing and Forwarding Agents	234	М	8	3%
Dealers in Precious Metals and Stones	15	L	15	100%
Legal Practitioners	277	М	171	62%

Lending Institutions	10	М	9	90%
Money and Value Transfer Service Providers	4	L	4	100%
Motor Vehicle Dealers	115	М	74	64%
Non-Profit Organizations	69	Н	0	0%
Real Estate Agencies	1299	М	147	11%
Trust and Company Service Providers	50	L	14	28%
Total	2,221		485	

As of 30 June 2023, the FIC had a total of 2,221 active entities registered as Accountable and Reporting Institutions. It is worth noting that the above table only covered the AI's and RI's supervised by the FIC. Institutions under the supervision of NAMFISA are excluded from the table. Accordingly, Banks and and Non-Profit Organizations are considered high-risk sectors for potential money laundering.

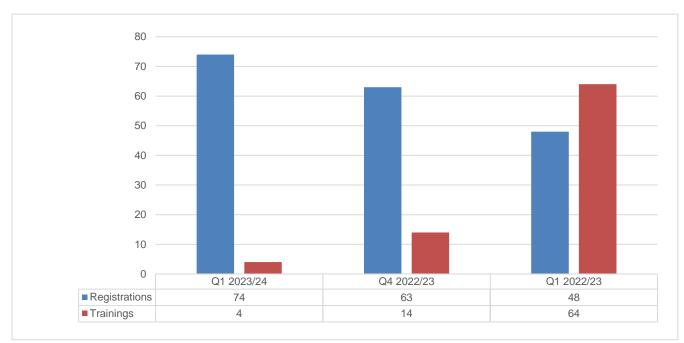


Chart 7: FIC Registration and Training of Accountable and Reporting Institutions

Training and registration are essential to supervisory activities. Training or capacity building in particular is essential as it enhances compliance behavior. Equally, the registration of institutions with the FIC enhances supervisory effectiveness. Note that not all legal persons and arrangements are undertaking the customer due diligence (CDD) measures required by the FIA and not all the supervisory bodies have the desired level of understanding of information on ML/TF vulnerabilities specific to the legal sector to provide to their members. Limited awareness about ML/TF vulnerabilities and red flag indicators reduces the likelihood that legal persons and Page 18 of 15

arrangements would be in a position to prevent the misuse of their services.

During the period under review, the FIC trained 4 institutions and registered 74 Accountable and Reporting Institutions. During Q4 of 2021/22, the Compliance team was engaged in a National Awareness Campaign which comprised of compliance assessments as well as training sessions for the NPOs, CCFAs and Real Estate Agencies, hence the increased number of trainings.

5. PARTNER AGENCIES: STATISTICS

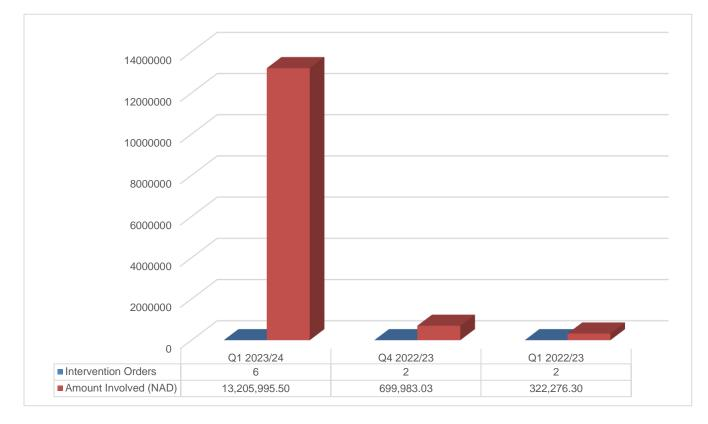


Chart 8: Asset Recovery (Intervention Orders

The above chart shows the number of intervention orders issued by the FIC as well as the monetary values involved. In the period under review, 6 intervention/restriction orders were issued involving a total amount of NAD 13,205,995.50

It is important to note that the Receiver of Revenue's Tax Assessment outcomes (NAMRA) emanating from the FIC's Spontaneous Disclosures were not included in this report. Additionally, preservations and forfeitures as a result of such disclosures disseminated by the FIC to the

Office of the Prosecutor General were also not included in this report. The amounts provided herein therefore only speak to the data within the domain of the FIC.

6. CONCLUSION

To our esteemed stakeholders, it is essential to ensure that reports submitted to the FIC are relevant, timely and meet quality expectations, especially in terms of explaining grounds for suspicions (with STRs/SARs). The FIC humbly requests stakeholders to consider such areas and implement measures to positively impact the national Anti-Money Laundering, Combatting the Financing of Terrorism and Proliferation framework. It is only through these reports that useful and meaningful intelligence can be produced for further use by the FIC, Law Enforcement and other relevant bodies.

The report equally presents FIC observations on areas that may need improvement. The FIC will internalize to find ways to enhance its outputs, particularly around resource constraints which often hamper its outcomes.

Z. BARRY ACTING DIRECTOR: FINANCIAL INTELLIGENCE CENTRE